

SAIL-M12GM12G-3-0.35U

Weidmüller Interface GmbH & Co. KG

Klingenbergstraße 26 D-32758 Detmold

Germany

Fon: +49 5231 14-0 Fax: +49 5231 14-292083 www.weidmueller.com













Sensor/actuator cables are used for wiring sensors and actuators and for transmitting data or power in various applications. The moulded cable offers connected and tested connection of the plug-in connector to the cable ex-works. The cables may be exposed to a wide range of conditions, such as humidity, dust, heat, cold, shock or vibration.

Our developers have focused specifically on this issue and designed a host of different M8 and M12 sensor-actuator cables so you are bound to find the solution you need for your application.

Is there something you have not managed to find or you feel needs explanation? Talk to us!

General ordering data

Туре	SAIL-M12GM12G-3-0.35U
Order No.	<u>9457230035</u>
Version	Sensor/actuator line, Connecting line, M12 /
	M12, Number of poles: 3, 0.35 m, Shielded: No,
	LED: No, Sheath material: PUR, Halogen: No
GTIN (EAN)	4050118624533
Qty.	1 pc(s).



SAIL-M12GM12G-3-0.35U

Weidmüller Interface GmbH & Co. KG

Klingenbergstraße 26 D-32758 Detmold

Germany

Fon: +49 5231 14-0 Fax: +49 5231 14-292083 www.weidmueller.com

Technical data

Dimensions and weights

Net weight	27.7 a
net weight	27.7 g

Environmental Product Compliance

REACH SVHC Lead 7439-92-1

Technical specifications for cable

Number of poles	3	
Outside diameter	4.3 mm ± 0.2 mm	
Shielded	No	
Colour coding	brown, blue, black	
Sheathing colour	black	
Temperature range, moving	-2580 °C	
Core in accordance with UL AWM style		
	10493 (80 °C / 300 V)	
Suitable for cable carriers	Yes	
Bending radius, min., stationary	5 x cable diameter	
Acceleration	5 m/s ²	
Bending cycles	2 Mio	
Configurable cable length	No	
LABS-free		
	Yes	
Resistance to spread of flame	In accordance with	
	UL1581 UL/ CUL FT1,	
	in accordance with IEC	

Core cross-section	0.34 mm ²	
Cable length	0.35 m	
Insulation	PP	
Sheath material	PUR	
Halogen	No	
Temperature range, stationary	-4080 °C	
Outer cladding in accordance with UL	20233/21198 (80 °C /	
AWM style	300 V)	
Torsion resistance	360 °/m	
Bending radius, min., moving	10 x cable diameter	
Speed	5 m/s	
Resistant to welding beads	No	
Hydrolysis and microbe resistant	Yes	
Resistance to oils	in accordance with IEC 60811:404	

General technical data

AF size	12 mm	Connection thread	M12 / M12
Housing main material	PUR	Threaded ring material	Diecast zinc
Protection degree	IP65, IP66, IP67, IP68,	Contact surface	
	when screwed in	_	Gold-plated
LED	No	Rated voltage	250 V
Rated current	4 A	Insulation strength	10 ⁸ Ω
Temperature range of housing	-25+80 °C	Plugging cycles	≥ 100
Pollution severity	3		

60332-1-2, in accordance with IEC 60332-1-3, in accordance with IEC 60332-2-2

Classifications

ETIM 6.0	EC001855	ETIM 7.0	EC001855
eClass 9.0	27-06-03-11	eClass 9.1	27-06-03-11
eClass 10.0	27-06-03-11		

Approvals

ROHS	Conform



SAIL-M12GM12G-3-0.35U

Weidmüller Interface GmbH & Co. KG

Klingenbergstraße 26 D-32758 Detmold

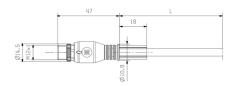
Germany

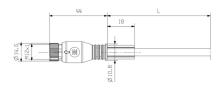
Fon: +49 5231 14-0 Fax: +49 5231 14-292083 www.weidmueller.com

Drawings

Dimensioned drawing

Dimensioned drawing





Straight socket

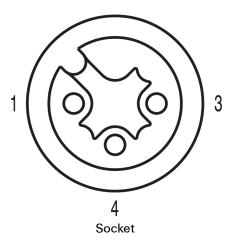
Male, straight

Pole scheme




4 Male

Pole scheme



Wiring diagram

The ideal tool: Screwty ® with torque function





Light, securely screwed-in round plug-in connectors. Screwty set DM / VPE: 1 / Order No.: 192000000 Adapters: M12, M12 F, M8, M8 F