

Weidmüller Interface GmbH & Co. KG

Klingenbergstraße 26 D-32758 Detmold

Germany

Fon: +49 5231 14-0 Fax: +49 5231 14-292083 www.weidmueller.com







Sensor/actuator cables are used for wiring sensors and actuators and for transmitting data or power in various applications. The moulded cable offers connected and tested connection of the plug-in connector to the cable ex-works. The cables may be exposed to a wide range of conditions, such as humidity, dust, heat, cold, shock or

Our developers have focused specifically on this issue and designed a host of different M8 and M12 sensor-actuator cables so you are bound to find the solution you need for your application.

The M8 and M12 sensor-actuator cables are supplied as standard with brass nickel-plated nuts. However if you are looking to use our products in an extremely harsh environment, we can also supply a variant with a plastic nut. This enables use in environments where cables with nickel-plated M8 and M12 nuts would rust.

Is there something you have not managed to find or you feel needs explanation? Talk to us!

General ordering data

Туре	SAIP-M12GM12SG-5-3.0U
Order No.	<u>2028150300</u>
Version	Sensor/actuator line, Connecting line, M12 / M12, Number of poles : 5, 3 m, Shielded: No, LED: No, Sheath material: PUR, Halogen: No
GTIN (EAN)	4050118423532
Qty.	1 pc(s).



Weidmüller Interface GmbH & Co. KG

Klingenbergstraße 26 D-32758 Detmold

Germany

Fon: +49 5231 14-0 Fax: +49 5231 14-292083 www.weidmueller.com

Technical data

Dimensions and weights

Net weight	200 g

Environmental Product Compliance

REACH SVHC Lead 7439-92-1

Technical specifications for cable

Number of poles	5	
Outside diameter	5 mm ± 0.2 mm	
Shielded	No	
Colour coding	brown, white, blue, black,	
	grey	
Sheathing colour	black	
Temperature range, moving	-2580 °C	
Core in accordance with UL AWM style		
	10493 (80 °C / 300 V)	
Suitable for cable carriers	Yes	
Bending radius, min., stationary	5 x cable diameter	
Acceleration	5 m/s ²	
Bending cycles	2 Mio	
Configurable cable length	No	
LABS-free		
	Yes	
Resistance to spread of flame	In accordance with	
Resistance to spread of flame	In accordance with UL1581 UL/ CUL FT1, in accordance with IEC	

Core cross-section	0.34 mm ²	
Cable length	3 m	
Insulation	PP	
Sheath material		
	PUR	
Halogen	No	
Temperature range, stationary	-4080 °C	
Outer cladding in accordance with UL		
AWM style	20233 (80 °C / 300 V)	
Torsion resistance	360 °/m	
Bending radius, min., moving	10 x cable diameter	
Speed	5 m/s	
Resistant to welding beads	No	
Hydrolysis and microbe resistant	Yes	
Resistance to oils	in accordance with IEC 60811:404	

General technical data

AF size	12 mm	Connection thread	M12 / M12
Housing main material	PUR	Threaded ring material	Plastic
Protection degree	IP65, IP66, IP67, IP68, when screwed in	Contact surface	Gold-plated
LED	No	Rated voltage	125 V
Rated current	4 A	Insulation strength	10 ⁸ Ω
Temperature range of housing	-25+80 °C	Plugging cycles	≥ 100
Pollution severity	3	jumpered	No

60332-1-2, in accordance with IEC 60332-1-3, in accordance with IEC 60332-2-2

Standards

Connector standard IEC 61076-2-101

Classifications

ETIM 6.0	EC001855	ETIM 7.0	EC001855
eClass 9.0	27-06-03-11	eClass 9.1	27-06-03-11
eClass 10.0	27-06-03-11		

Approvals

ROHS Conform



Weidmüller Interface GmbH & Co. KG

Klingenbergstraße 26 D-32758 Detmold

Germany

Fon: +49 5231 14-0 Fax: +49 5231 14-292083 www.weidmueller.com

Technical data

Downloads

Brochure/Catalogue	<u>FL FIELDWIRING EN</u>
Product Change Notification	Technical change to M12 plastic nuts - EN
	Technical change to M12 plastic nuts - DE



Weidmüller Interface GmbH & Co. KG

Klingenbergstraße 26 D-32758 Detmold

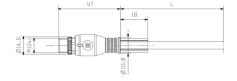
Germany

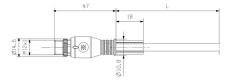
Fon: +49 5231 14-0 Fax: +49 5231 14-292083 www.weidmueller.com

Drawings

Dimensioned drawing

Dimensioned drawing

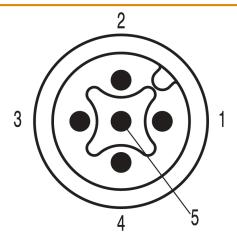




Pole scheme

3

Pole scheme



Wiring diagram

The ideal tool: Screwty ® with torque function



Light, securely screwed-in round plug-in connectors. Screwty set DM / VPE: 1 / Order No.: 1920000000 Adapters: M12, M12 F, M8, M8 F