



Part no. Article no.

CI43X-125-NA 002213

Delivery program

Product range		Insulated enclosures Ci for North America
Basic function		Basic enclosures
Product function		Individual enclosure for North America Individual enclosures with covers
Single unit/Complete unit		Stand-alone device
Degree of Protection		IP65
Description		Fixing straps for wall fixing Sealable cover fasteners
Dimensions		
Width	mm	375
Height	mm	250
Depth	mm	150
Mounting depth:	mm	125
Type cover		Transparent
Model base		RAL 7032, smooth sides

Technical data General

General		
Standards		IEC/EN 60529 EN 50262 DIN 43656 DIN 43660 EN 60439-4 for C1X individual enclosures with combined distribution boards from Ci enclosures up to 680 A. Can thus be used for socket combinations and as component for construction site distribution boards.
Climatic proofing		Damp heat, constant, to IEC 60068-2-78 Damp heat, cyclic, to IEC 60068-2-30
Ambient temperature	°C	-40 - +80
Degree of Protection		IP65
Operating and ambient conditions to VDE 0660 Part 500		
Colour		
Base		RAL 7032, pebble grey
Housing body		Transparent, colorless
Surface finish		RAL 7032 (base)
Material characteristics		
Surface treatment		Resistant to corrosion
Surface finish		RAL 7032 (base)
Colour		
Base		RAL 7032, pebble grey
Housing body		Transparent, colorless
Material properties		
Electrical		
Track resistance		KB160, KC175 (base, to IEC 60112) KB100, KC200 (cover, to IEC 60112)
Surface resistance to IEC 60093	$\Omega ext{ x 10}^{13}$	1
Dielectric strength to IEC 60243-1	kV/mm	30
Mechanical		
Impact resistance		please require
Atmospheric		
Saline spray		IEC 60068-2-11
UV resistance		Beneath protective shield
Water consumption to DIN EN ISO 62	%	0.29

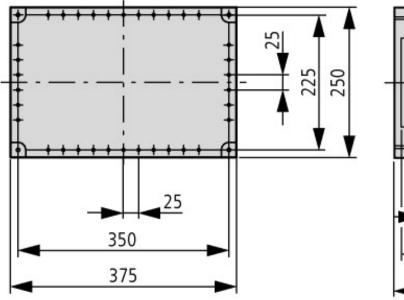
Design verification as	s per IEC/EN 61439

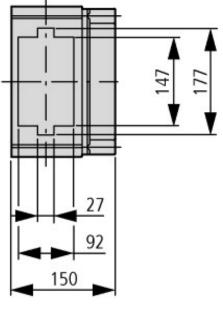
Design verification as per IEC/EN 61439			
Technical data for design verification			
Heat dissipation, at an ambient temperature of 35°C, delta T: 20 degrees, calculated as per IEC 60890			
Individual enclosure for wall mounting	P _V	CO	20
Starting enclosure for wall mounting	P _V	CO	19
Middle enclosure for wall mounting	P _V	CO	18
Heat dissipation, at an ambient temperature of 35°C, delta T: 35 degrees, calculated as per IEC 60890			
Individual enclosure for wall mounting	Pv	CO	41
Starting enclosure for wall mounting	P _V	CO	39
Middle enclosure for wall mounting	P _V	CO	37
IEC/EN 61439 design verification			
10.2 Strength of materials and parts			
10.2.2 Corrosion resistance			Meets the product standard's requirements.
10.2.3.1 Verification of thermal stability of enclosures			Meets the product standard's requirements.
10.2.3.2 Verification of resistance of insulating materials to normal heat			Meets the product standard's requirements.
10.2.3.3 Verification of resistance of insulating materials to abnormal heat and fire due to internal electric effects			Lower part: 960 °C / cover: 850 °C; meets the product standard's requirements.
10.2.4 Resistance to ultra-violet (UV) radiation			Not relevant to indoor installations.
10.2.5 Lifting			10 kg per enclosure with support frame and lifting aid met; assembled and secured as per the latest applicable instruction leaflet.
10.2.6 Mechanical impact			IK10
10.2.7 Inscriptions			Meets the product standard's requirements.
10.3 Degree of protection of ASSEMBLIES			IP65
10.4 Clearances and creepage distances			Is the panel builder's responsibility.
10.5 Protection against electric shock			Protection class 2, therefore not applicable.
10.6 Incorporation of switching devices and components			Is the panel builder's responsibility.
10.7 Internal electrical circuits and connections			Is the panel builder's responsibility.
10.8 Connections for external conductors			Is the panel builder's responsibility.
10.9 Insulation properties			
10.9.2 Power-frequency electric strength			U _i = 1000 V AC
10.9.3 Impulse withstand voltage			8 kV
10.9.4 Testing of enclosures made of insulating material			Meets the product standard's requirements.
10.10 Temperature rise			The panel builder is responsible for the temperature rise calculation. Eaton will provide heat dissipation data for the devices.
10.11 Short-circuit rating			Is the panel builder's responsibility.
10.12 Electromagnetic compatibility			Is the panel builder's responsibility.
10.13 Mechanical function			Meets the product standard's requirements.

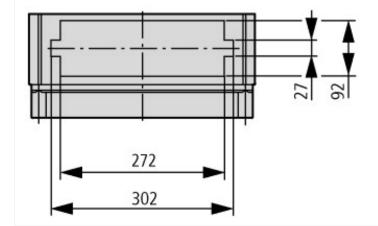
Approvals

Product Standards	UL 508A; CSA-C22.2 No.94; IEC/EN60529; CE marking
UL File No.	E54120, E337418
UL Category Control No.	NITW
CSA File No.	27130
CSA Class No.	3211-07
North America Certification	UL listed, CSA certified
Specially designed for North America	Yes
Suitable for	Industrial Control Panels
Current Limiting Circuit-Breaker	No
Degree of Protection	IEC: IP65; UL/CSA Types 1, 12, 13, 4X, indoor only









Additional product information (links)

Manufacturer's Declaration CI-RoHS

Declaration of conformity

ftp://ftp.moeller.net/DOCUMENTATION/PDF/2013-01-31_Ci_RoHS.pdf ftp://ftp.moeller.net/DOCUMENTATION/PDF/ci_ce.pdf